

#### WARNINGS AND CONSUMER INFORMATION

WARNING: PLEASE CAREFULLY READ THE CONSUMER INFORMATION AND PRECAUTIONS BOOKLET INCLUDED WITH THIS PRODUCT BEFORE USING YOUR NINTENDO® HARDWARE SYSTEM, GAME PAK OR ACCESSORY, THIS BOOKLET CONTAINS IMPORTANT SAFETY INFORMATION.

THIS PRODUCT HAS BEEN RATED BY THE ENTERTAINMENT SOFTWARE RATING BOARD. FOR INFORMATION ABOUT THE ESRB RATING. OR TO COMMENT ABOUT THE APPROPRIATENESS OF THE RATING. PLEASE CONTACT THE ESRB AT 1-800-771-3772.

THE OFFICIAL SEAL IS YOUR ASSURANCE THAT NINTENDO HAS APPROVED THE QUALITY OF THIS PRODUCT. ALWAYS LOOK FOR THIS SEAL WHEN BUYING GAMES AND ACCESSORIES TO ENSURE COMPLETE COMPATIBILITY. ALL NINTENDO PRODUCTS ARE LICENSED BY SALE FOR USE ONLY WITH OTHER AUTHORIZED PRODUCTS BEARING THE OFFICIAL NINTENDO SEAL OF QUALITY.







©1999-TITUS. All rights reserved. TITUS and the TITUS logo are registered trademarks of TITUS Software Corp.

DC Bullet logo, SUPERMAN and all related characters, names and indicia are trademarks of DC Comics ©1999.

LICENSED BY NINTENDO
NINTENDO. THE OFFICIAL SEAL. NINTENDO 64 AND
THE 3-D "N" LOGO ARE TRADEMARKS OF NINTENDO OF AMERICA INC.
©1996 NINTENDO OF AMERICA INC.



# **CONTENTS**

THE STORY	2
MAIN MENU	3
OPTION MENU	4
(ONTAOLS	5
SUPER POWERS	C
GAME PLAV.	9
PAUSE MENU.	g
MULTIPLAYER MODE	10
NOTES	. 11
WARRANTU/SERVICE INFO	13

# VAOTE JHT

Lois Lane and Jimmy Olsen have disappeared — they've been kidnapped by the malevolent powers of Lex Luthor and Brainiac, who have brought them into a virtual reality version of Metropolis.

Explore the incredible powers of **Superman** first-hand as you battle to rescue Lois Lane from the clutches of **Metallo**, then attempt to free Jimmy Olsen from the steel grip of **Darkseid**. Race into outer space to face Brainiac's evil alien technology. And, above all else, destroy Luthor's deadly dream of a virtual reality Metropolis.

You control the powers. You are SUPERMAN.





# WAIK WEKU

How to Use the Menu:



SELECT DIFFERENT OPTIONS GOING UP OR DOWN WITH THE CONTROL STICK.

GO LEFT OR RIGHT WITH THE CONTROL STICK TO MAKE THE CHANGES.

A: TO VALIDATE

B: RETURN TO THE PREVIOUS MENU.

### HEW GAME TO START A NEW GAME

IF YOU HAVE ONLY ONE CONTROLLER CONNECTED, IT WILL BRING YOU DIRECTLY TO THE GAME, OTHERWISE, YOU WILL HAVE TO SELECT THE TYPE OF GAME YOU WANT TO PLAY.



LOAD GAME: LOADS A GAME SAVED ON THE CONTROLLER PAK.

LAST GAME: RESUMES THE LAST GAME PLAYED.

OPTIONS: BRINGS YOU TO THE OPTION MENU-see page 4 for details.

PANTILE: THIS TUTORIAL ALLOWS YOU TO CONTROL THE POWERS OF "THE MAN OF STEEL" AND EXPLORE VIRTUAL METROPOLIS.



# OPTION MENU

MAIN MINU: GOES BACK TO THE MAN MENU.

SOUND YOUML CHANGES THE SOUND EFFECTS VOLUME.

MUSIC YOUMS: CHANGES THE MUSIC VOLUME

NORMAL MODE: CHANGES THE DIFFICULTY LEVEL OF THE GAME, THE
TIME ALLOWED FOR THE OUTDOOR MISSIONS AND THE
PORTALS' INDICATIONS. BY DEFAULT THE GAME IS AT
NORMAL LEVEL, YOU CAN ALSO CHOOSE TO PLAY THE
EASY MODE OR THE SUPERMAN MODE, ONLY THE
SUPERMAN MODE WILL TAKE YOU TO THE END OF THE
GAME.

**BIOGRAPHY:** GIVES YOU A BIO OF THE MAIN CHARACTERS IN THE GAME.

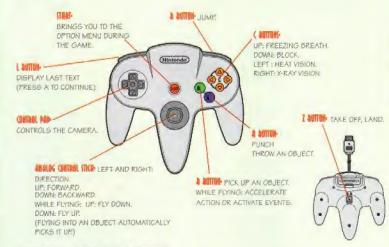
A: TO SWITCH CHARACTERS

B: TO GO BACK TO THE MAIN MENU





# **CONTROLS**



#### CONTROL STICK FUNCTION

THE NINTENDO 64 CONTROL STICK USES AN ANALOG SYSTEM TO READ THE ANGLES AND DIRECTIONS OF ITS MOVEMENT. THIS ALLOWS SUBTLE CONTROL THAT IS NOT POSSIBLE USING THE CONVENTIONAL & CONTROL PAD.

WHEN TURNING THE CONTROL DECK POWER ON, DO NOT MOVE THE CONTROL STICK FROM ITS NEUTRAL POSITION ON THE CONTROLLER.



IF THE CONTROL STICK IS HELD AT AN ANGLED POSITION (AS SHOWN IN THE PICTURE ON THE LEFT) WHEN THE POWER IS TURNED ON, THIS POSITION WILL BE SET AS NEUTRAL THIS WILL CAUSE GAMES USING THE CONTROL STICK TO OPERATE INCORRECTLY.



TO RESET THE NEUTRAL POSITION ONCE THE GAME HAS STARTED, LET GO OF THE CONTROL STICK SO IT CAN RETURN TO ITS CENTER POSITION (AS SHOWN IN THE PICTURE ON THE LEFT) THEN PRESS START WHILE HOLDING THE L AND R BUTTONS.

COMPATIBLE WITH THE RUMBLE PACK - INSERT WHEN MESSAGE APPEARS ON SCREEN. OTHER CONFIG-URATIONS OF THE CONTROLLER ARE PROPOSED IN THE OPTION MENUTHE CONTROL STICK IS A PRECI-SION INSTRUMENT - MAKE SURE NOT TO SPILL LIQUIDS OR PLACE ANY FOREIGN OBJECTS IN TO IT.



# SUPER POWERS

SINGLE PLAYER MODE.

X-RAY VISION



SUPER BREATH



SUPER SPEED



HEAT VISION



ENERGY

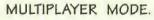


REPROGRAMMATION



LURE







HOMING MISSILE



ROCKET



MINE



FULL ENERGY



ENERGY + 50%



ENERGY + 25%



TURBO



SHIELD



PLASMA CANNON





# GAME PLAY

YOUR OBJECTIVES WILL BE REVEALED BY THE DAILY PLANET WEB PAGE AND A 3D ANIMATED SEQUENCE.

### MISSIONS



GAUGES

HEALTH GAUGE



HAVPTOHITE DENSITY METER

10 SAYE THE GAME: AT THE END OF EACH MISSION, YOU WILL BE AUTOMATICALLY ASKED TO SAVE THE GAME.



# PAUSE MENU

YOU CAN ACCESS THE PAUSE MENU BY PRESSING START DURING THE GAME.

#### ONE PLAYER

ACTUME RESUMES THE GAME.

SOUND YOU'RE CHANGES THE SOUND EFFECTS VOLUME.

MUSIC YOUML: CHANGES THE MUSIC VOLUME.

DISPLAY (INCINA: CHANGES THE SIZE OF THE SCREEN (CINEMA, NORMAL, 90%,...).

ALSTART MISSION: RESTARTS THE CURRENT MISSION.

STORY AND CONTROLS: GIVES A BRIEF SUMMARY OF THE STORY AND EXPLAINS THE CONTROLS.

QUIT: RETURNS TO MAIN MENU.



#### MULTIPLAYER

SUPER POWER

FEAT

ASUME: RESUMES THE GAME.

SOUND YOUME: CHANGES THE SOUND EFFECTS VOLUME.

DISPLAY 4041ZONTAL: CHANGES THE WAY THE SCREEN IS SPLIT.

STORY AND CONTROLS: GIVES THE RULES OF THE MULTIPLAYER MODE AND EXPLAINS THE CONTROLS.

QUIT: RETURNS TO THE MULTIPLAYER MENU.





# MULTIPLAYER MODE

### MENU

### SHELL/TERM MODE

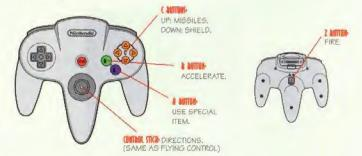
AVAILABLE ONLY IN THE FIGHT MODE

#### CHOOSE THE ARCHO.

AVAILABLE ONLY IN THE FIGHT MODE



### CONTROLS



#### RULES

FIGHT MODE: CHASE AND SHOOT THE OTHER PLAYERS, THE PLAYER WITH THE MOST ENERGY LEFT WINS.

RACE MODE: THE PLAYER WITH THE LEAD CREATES PORTALS (A RING WILL APPEAR ON THE UPPER RIGHT CORNER OF HIS SCREEN). THE OTHER PLAYERS HAVE TO CHASE HIM GOING THROUGH THE RED RINGS AND PASS HIM TO TAKE THE LEAD. WHEN A PLAYER TAKES THE LEAD, HIS ENERGY WILL GO BACK UP TO THE MAXIMUM, BUT HE WILL BE SLOWER. THE PLAYER THAT ENDS WITH THE MOST ENERGY WINS.



NOTES





### WARRANTY/SERVICE INFORMATION

#### LIMITED WARRANTY

Titus warrants to the original purchaser of this Titus product that the medium on which this program is recorded is free from defects in materials and workmanship for a period of (90) days from the date of purchase This Titus program is sold as is without express or implied warranty of any kind, and Titus is not liable for any losses or damages of any kind resulting from use of this program Titus agrees for a period of ninety (90) days to either repair or replace, at its option, free of charge, any Titus product with proof of date of purchase.

This warranty is not applicable to normal wear and tear This warranty shall not be applicable and shall be void if the defect in the Titus product has arisen through abuse unreasonable use mistreatment or neglect

THIS WARRANTY IS IN LIEU OF ALL OTHER REPRESENTATIONS OR CLAIMS OF ANY NATURE THAT SHALL BE BINDING ON OR OBLIGATE TITUS ANY IMPLIED WARRANTIES APPLICABLE TO THIS SOFTWARE PRODUCT INCLUDING WARRANTIES OF MERCHANTABILITY AND FIT NESS FOR A PARTICULAR PURPOSE ARE LIMITED TO THE NINETY (90) DAY PERIOD DESCRIBED ABOVE. IN NO EVENT WILL TITUS BE LIABLE FOR ANY SPECIAL, INCIDENTAL, OR CONSEQUENTIAL DAMAGES RESULTING FROM POSSESSION USE OR MALFUNCTION OF THIS TITUS SOFTWARE PRODUCT

This warranty shall not be applicable to the extent that any provision of this warranty is prohibited by any federal, state or municipal law which cannot be preempted. This warranty gives you specific legal rights and you may also have other rights which vary from state to state.

TITUS SOFTWARE CORP., 20432 CORISCO ST., CHATSWORTH, CA 91311 818-709-3692

